

UGM 40

Pneumatic gripper unit Ø40 mm with hand lever

Pneumatic gripper unit Ø40 mm with hand lever typically used on End of Arm Tooling Systems for handling work pieces.

- Stepless adjustable opening angle
- Toggle-joint mechanism
- Integrated compensation
- Double or single movement
- Tips customisation
- Hand lever mounts on both sides
- Fixing pattern on 3 sides

CHARACTERISTICS

Operating temperature	5° ÷ 45° C
Min./Max. Operating pressure	0,4 / 0,6 MPa
Opening angle*	0° ÷ 95°
Bore Ø	40 mm
Holding moment	600 Nm
Clamping moment (0,5 Mpa)	2800 N
Weight (Tips not included)	2,4 Kg
Tip weight (each)	0,3 Kg
Pneumatic supply ports	G1/8 on both sides
Sensor	electronic (optical)
Supply voltage	10 ÷ 30 Vdc
IP code	IP 65
*The opening angle range may vary according to the arm position and style.	

CODIFICATION KEY

UG M 40 V

1	SERIES
	LIG - LINICI AMP Grinner units

VERSION M = Pneumatic with hand lever

3 **40** = Ø 40 mm

JAW POSITION

 $V = 90^{\circ}$



 $0 = 180^{\circ}$

JAW MATERIAL 6 **S** = Steel jaws

> 7 **SENSOR**

> > N = No sensor (with protection plate)K = Electronic sensor PNP, M12 (DF-K)

J = Electronic sensor NPN, optical (DF-J)

Y = Electronic sensor PNP, M12 (DF-Y) white LED

PRODUCT REVISION 8

Assigned by UNIVER

ATEX

X = ATEX option

See ATEX Catalogue for types and versions

OPTICAL SENSOR

ANGLE ADJUSTMENT

COMPENSATION

IRREVERSIBLE

MOVEMENT 5

H = Double movement; no tips*

F = Double movement; 1 pair of flat tips*

B = Double movement; 2 pairs of flat tips*

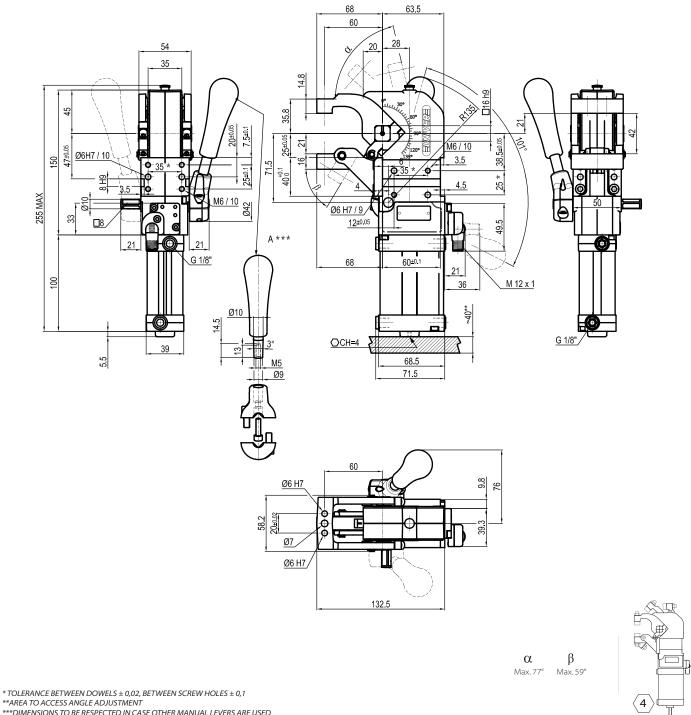
L = Single movement; 2 pairs of flat tips*

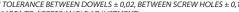
1 =Single movement; 1 pair of knurled tips

2 = Single movement; 2 pairs of knurled tips

*available only for "V" jaw position

90° - Double movement; No tips





Sensors



Electronic (optical)

DF-K PNP M12 **DF-J** NPN M12 **DF-Y** PNP M12 White LED

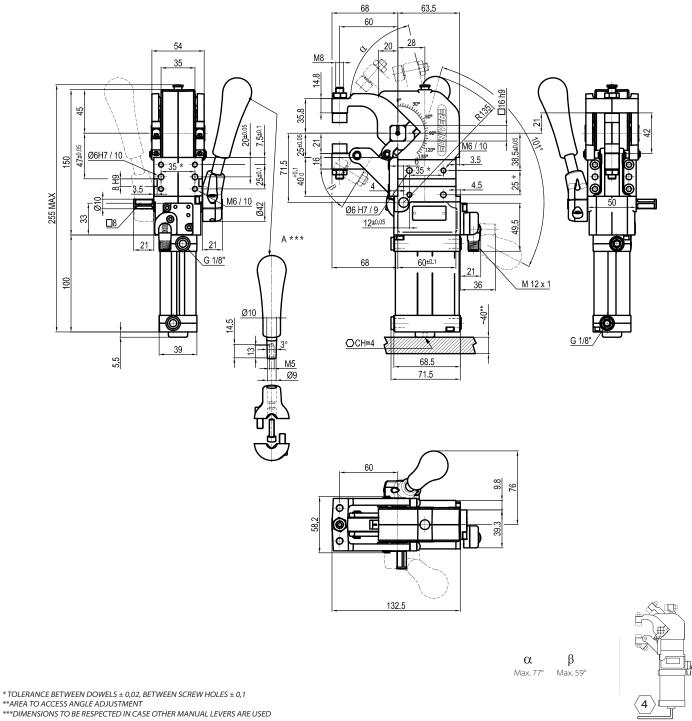
Accessories

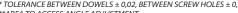


Handlever

^{***}DIMENSIONS TO BE RESPECTED IN CASE OTHER MANUAL LEVERS ARE USED

90° - Double movement; One tip





Sensors



Electronic (optical)

DF-K PNP M12 **DF-J** NPN M12 **DF-Y** PNP M12 White LED

Tips



Flat Self adjusting



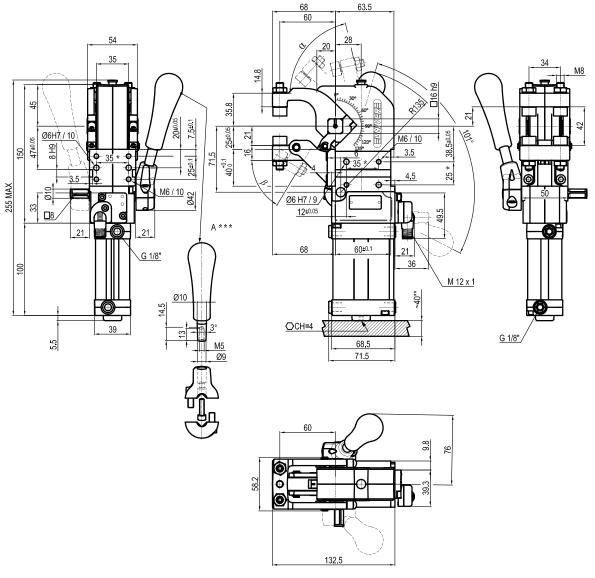
LKPR1842-11 LGPK6940A-L

Accessories

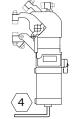


Handlever

90° - Double movement; Two tips







- * TOLERANCE BETWEEN DOWELS \pm 0,02, BETWEEN SCREW HOLES \pm 0,1 **AREA TO ACCESS ANGLE ADJUSTMENT
- ***DIMENSIONS TO BE RESPECTED IN CASE OTHER MANUAL LEVERS ARE USED

Sensors



Electronic (optical)

DF-K PNP M12 **DF-J** NPN M12 **DF-Y** PNP M12 White LED

Tips



Flat Self adjusting

LKPR1842-11



Knurled

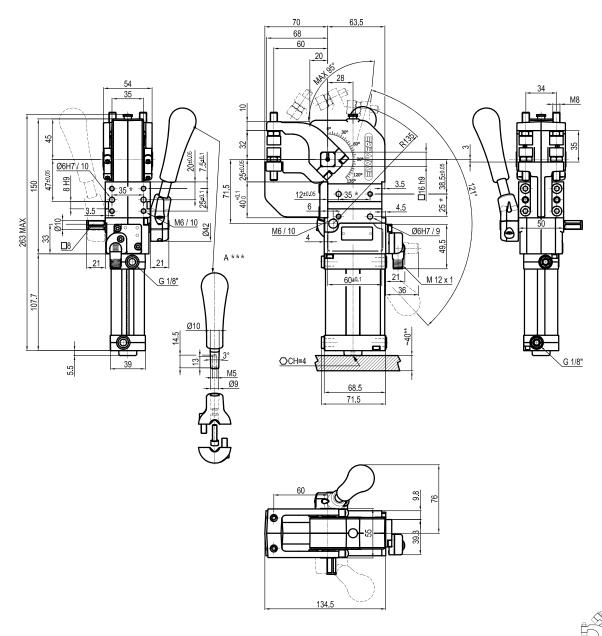
LGPK6940A-L

Accessories



Handlever

90° - Single movement; Two tips



- * TOLERANCE BETWEEN DOWELS \pm 0,02, BETWEEN SCREW HOLES \pm 0,1 **AREA TO ACCESS ANGLE ADJUSTMENT
- ***DIMENSIONS TO BE RESPECTED IN CASE OTHER MANUAL LEVERS ARE USED

Sensors



Electronic (optical)

DF-K PNP M12 DF-J NPN M12 **DF-Y** PNP M12 White LED

Tips



Flat

LKPR1842-11

Self adjusting

Knurled LGPK6940A-L

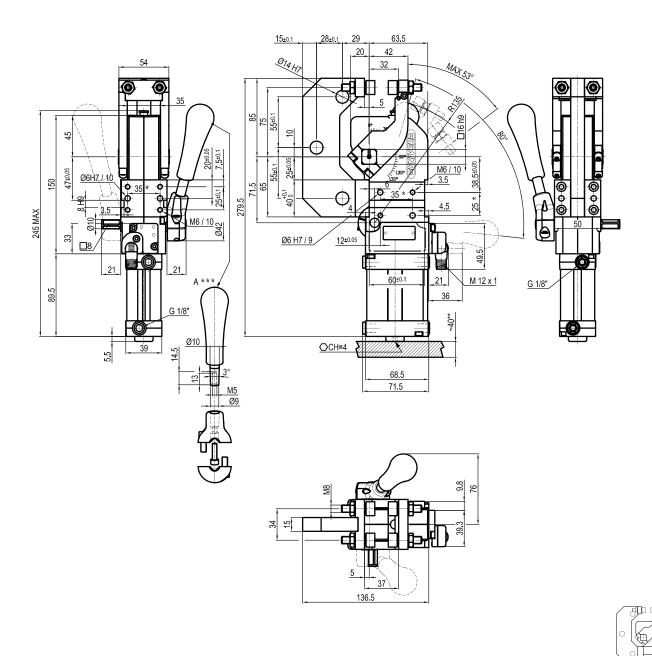
Accessories

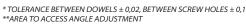


Handlever



180° - Single movement; Two tips





Sensors



Electronic (optical)

DF-K PNP M12 **DF-J** NPN M12 **DF-Y** PNP M12 White LED

Tips



Flat



LKPR1842-11



Knurled

LGPK6940A-L

Accessories



Handlever

^{***}DIMENSIONS TO BE RESPECTED IN CASE OTHER MANUAL LEVERS ARE USED