PNEUMATIC MINI CLAMPS

Pneumatic Miniclamps are typically used for handling and blocking pieces in assembly process.

UNIVER offer two sizes Ø25 and Ø32 and optional version equipped with handlever for manual operations.

- Fully adjustable opening angle
- Electronic sensor with M12 swivel connector or pneumatic sensor
- Self-holding device for open position
- ATEX version available







MINICLAMP

Small-size power clamps perfect to be used for handling and assembly process

- Pneumatic Miniclamps Ø 25-32 mm
- Fully protected version available 25-32 mm



Small-size power clamps with hand lever typically used for assembly process, white goods sector, on eoat and moving robots

- Pneumatic Miniclamps with hand lever Ø 25-32 mm






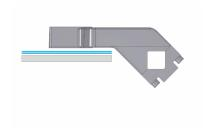
Air saving power clamps assuring a relevant reduction in air consumption without affecting the standard performances required from the market:

- Pneumatic Miniclamp size 32 mm

MINICLAMP FEATURES









INTEGRATED COMPENSATION

The original UNIVER integrated compensation systems allows to compensate metal sheet thickness variations up to 1,3 mm

No need to modify the shims in case of clamping of different metal sheets inside the compensation range



OPTICAL SENSOR

Fully metal body

One single sensor for the whole range of products

IP67 protection

M12 swivel connector (0-90°)

High precision

No set up

Two-parts design: electronic part outside the unit (available as spare part), optical part inside the unit (no touch point)

Insensitive to high magnetic fields, typical of new and modern welding systems like aluminium welding

Industry-recognized, tested and proven sensor





ANGLE ADJUSTMENT

0°- 105° FOR SIZE 25

0°- 135° FOR SIZE 32

Stepless adjustment of the opening angle by means of a hex key from the bottom of the clamp

No need to set the sensor

Possibility to reduce the opening angle to the minimum required

One single device covers the whole range of opening angles aimed at stock reduction





TOGGLE-JOINT MECHANISM

The original UNIVER toggle joint system allows the clamp to maintain the position even with lack of air without external stops

Position repeatability

No backlash in closed position

COMPLEMENTARY PRODUCTS




CLAMPING ARM

Aluminium to assure lightweight Different offsets for each arm size



SELF HOLDING SYSTEM

UNIVER original
Suitable for any opening angle
Adjustable holding force



HAND LEVER

Ergonomic design
Welding debris resistant



UCBM 25

Pneumatic power clamps Ø25 mm with hand lever

Pneumatic Miniclamps with compensation system, toggle-joint mechanism and stepless adjustable opening angle, typically used for handling and blocking pieces in assembly process.

- Compact dimensions and lightweight
- Integrated compensation up to 0,9 mm
- Hand lever mount on both sides
- Fully optical electronic sensor or pneumatic sensor
- Fixing pattern on 2 sides (front and back)
- Manual unlocking in case of air loss
- Wishbone clamping arm in aluminium

CHARACTERISTICS

Operating temperature	5° ÷ 45° C
Min./Max. Operating pressure	0,4 / 0,6 MPa
Opening angle*	0° ÷ 95°
Bore Ø	25 mm
Holding moment	75 Nm
Clamping moment (0,5 MPa)	25 Nm
Weight (clamping arm not included)	0,9 Kg
Pneumatic supply ports	M5
Sensor	electronic (optical)
Supply voltage	10 ÷ 30 Vdc
IP code	IP65
*The opening angle range may vary according to the arm position of	and style.

The opening angle range may vary according to the arm position and style.

CODIFICATION KEY











UC	В	M	25	0	В	A	K	0	
1	2	3	4	5	6	7	8	9	10

1	SERIES
	UC = UNICLAMP Power clamps

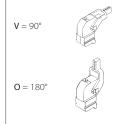
STANDARD B = European standard

M = Pneumatic with hand lever

SIZE **25** = Ø 25mm

ARM POSITION

N = No arm



ARM STYLE 6

B = Central, 0mm offset C = Central, 10mm offset

N = No arm

For other versions contact our Sales Dept.

ARM TYPE A = Aluminium $\mathbf{N}= \text{No arm}$

SENSOR 8 N = No sensor (with protection plate)

K = Electronic sensor PNP, M12 (DF-K)

D = Pneumatic sensor (DF-UPNWS)

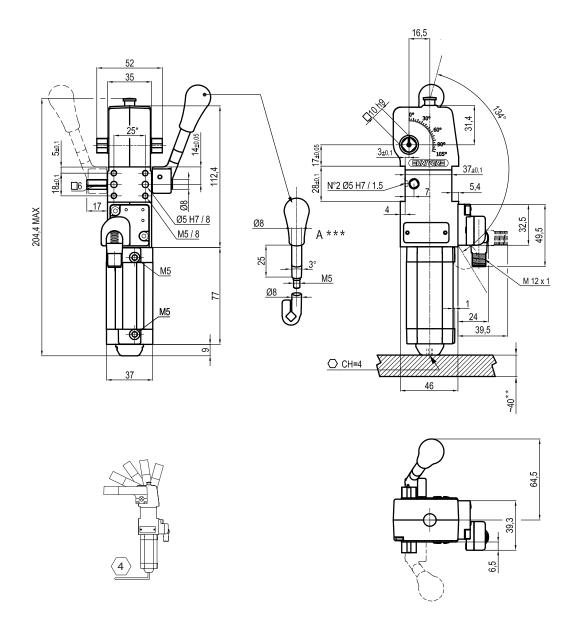
Y = Electronic sensor PNP, M12 (DF-Y) white LED J = Electronic sensor NPN, M12 (DF-J)

PRODUCT REVISION Assigned by UNIVER

ATEX 10

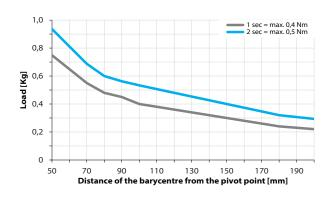
X = ATEX optionSee ATEX Catalogue for types and versions



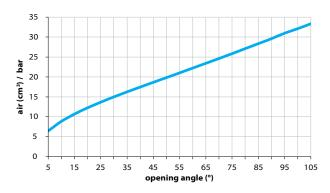


Maximum Applicable Load

Pressure: 5 bar - 90° cycle time (Open - Close)



Air Consumption per Cycle



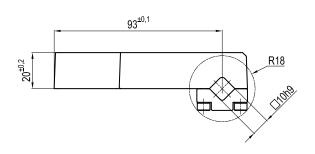
^{*}TOLERANCE BETWEEN DOWELS ± 0,02 BETWEEN SCREW HOLES ± 0,1
**AREA TO ACCESS ANGLE ADJUSTMENT
***DIMENSIONS TO BE RESPECTED IN CASE OTHER MANUAL LEVERS ARE USED

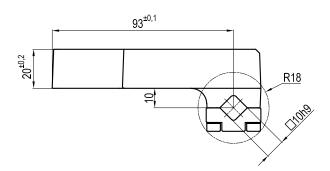
1

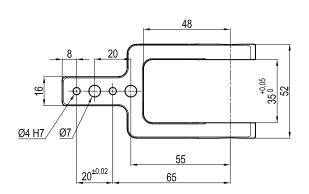
Clamping Arms

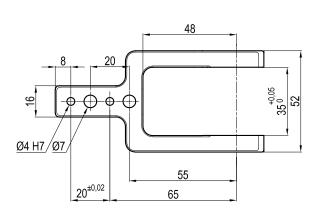
Arm Offset 0mm

Arm Offset 10mm













Armcode	Offset	Material	Arm style	Weight (Kg)	Opening angle (90°)	Opening angle (180°)
LKP25B	0	ALUMINIUM	CENTRAL	0,13	0÷95°	0÷95°
LKP25C	10	ALUMINIUM	CENTRAL	0,15	0÷95°	0÷95°

Sensors





Pneumatic

Electronic (optical)

DF-UPNWS

Accessories



Handlever

UBF252532

DF-K PNP M12 **DF-J** NPN M12 **DF-Y** PNP M12 White LED