

UBP32

UNIVERSAL Power clamps



U	В	Р	3	2	N	N	Е
1		2	3	3	4	5	6

1 Series 2 Version 3 Size

UB = UNIVERSAL Power clamps fully adjustable opening angle:0° to 135° max

The opening angle range may vary according to the arm position and style

P = Pneumatic-standard **32** = Ø 32 mm

4 Arm position 5 Arm style 6 Sensor

 $V = 90^{\circ}$

 $0 = 180^{\circ}$

 $\mathbf{N} = \text{No arm}$

B = Central, 0 mm offset **C** = Central, 10 mm offset

 $\mathbf{N} = \text{No arm}$

N = No sensor (with protection plate)

E = Electronic sensor with M12 swivel connector

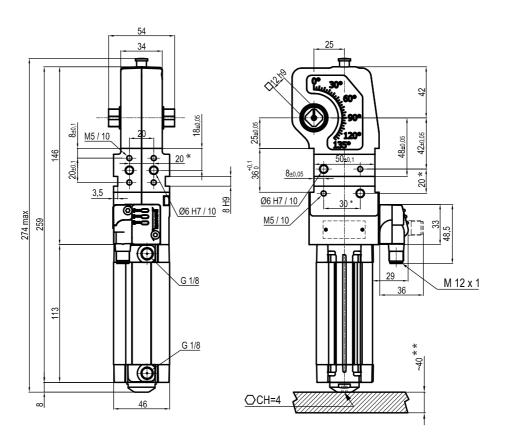


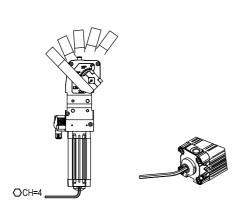


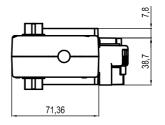




UNIVERSAL Pneumatic clamp







Bore	Holding	Clamping	Weight
Ø	moment	moment	(Clamping arm not included)
32 mm	250 Nm	75 Nm	1.3 Kg

Min./Max. operating pressure: 0,4 / 0,8 MPa Operating temperature: 5° + 45° C Opening angle: adjustable

Electronic sensor with M12 swivel connector that can be orientated at 0°or 90°

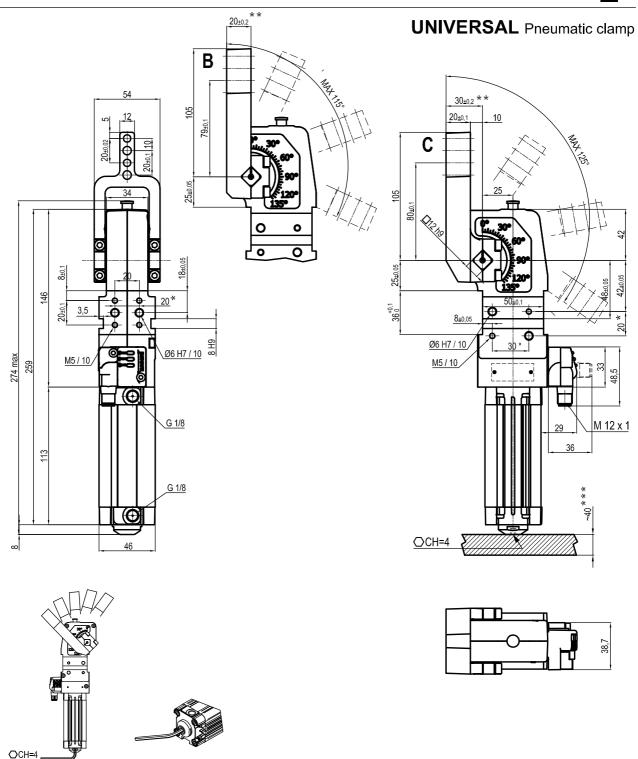
Supply voltage: 10÷30 Vdc IP code: **IP 65**

Pneumatic ports on both sides

 \star : TOLERANCE BETWEEN DOWELS ± 0.02, TO SCREW HOLES ± 0.1 $\star\star$: AREA TO ACCES ANGLE ADJUSTMENT

Subject to technical modifications without notice





Bore	Holding	Clamping	Weight
Ø	moment	moment	(Clamping arm not included)
32 mm	250 Nm	75 Nm	1.3 Kg

Min./Max. operating pressure: 0,4 / 0,8 MPa Operating temperature: $5^{\circ} \div 45^{\circ}$ C

Opening angle: adjustable from 0° to 125°

Electronic sensor with M12 swivel connector that can be orientated at 0°or 90°

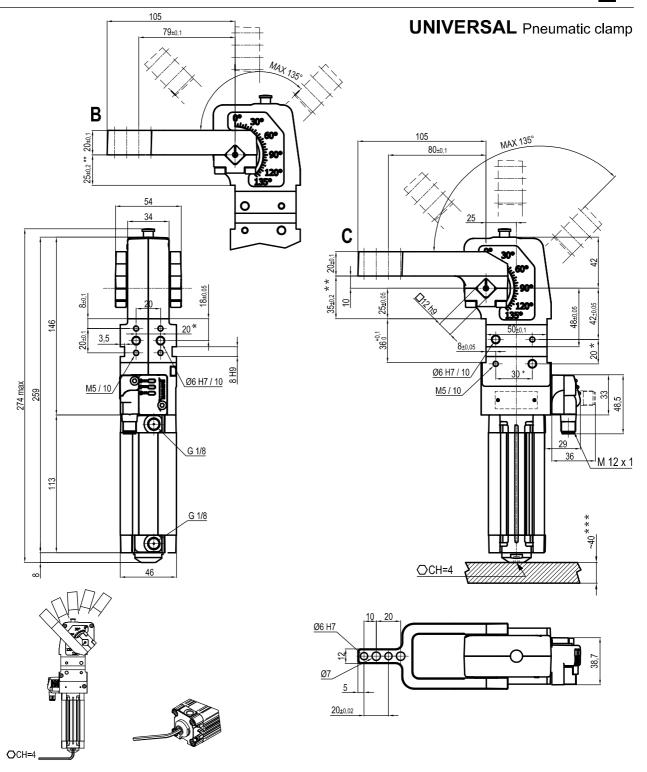
Supply voltage: 10÷30 Vdc IP code: **IP 65**

Pneumatic ports on both sides

* : TOLERANCE BETWEEN DOWELS \pm 0.02, TO SCREW HOLES \pm 0.1 ** : TOLERANCE AT 80 mm FROM PIVOT POINT *** : AREA TO ACCES ANGLE ADJUSTMENT

Subject to technical modifications without notice





Bore	Holding	Clamping	Weight
Ø	moment	moment	(Clamping arm not included)
32 mm	250 Nm	75 Nm	1.3 Kg

Min./Max. operating pressure: 0,4 / 0,8 MPa Operating temperature: $5^{\circ} \div 45^{\circ}$ C

Opening angle: adjustable from 0° to 135°

Electronic sensor with M12 swivel connector that can be orientated at 0°or 90°

Supply voltage: 10÷30 Vdc IP code: **IP 65**

Pneumatic ports on both sides

* : TOLERANCE BETWEEN DOWELS \pm 0.02, TO SCREW HOLES \pm 0.1 ** : TOLERANCE AT 80 mm FROM PIVOT POINT *** : AREA TO ACCES ANGLE ADJUSTMENT

Subject to technical modifications without notice

Automotive Rev 03 23 10 15