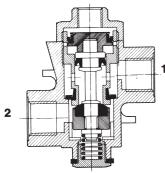
## **Blocking valves**

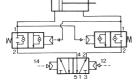


Unidirectional blocking valves are safety devices which can block the cylinder rod when, accidentally, the pressure fails. Bidirectional blocking valves are used to block the cylinder rod when the bistable 5/2 valve that controls it has deenergized pilots. In this case the 5/3 function is obtained.

Max. working pressure: 10 bar Ambient and fluid temperature: -20 ÷ +180 °C Fluid temperature: 50°C max.

## Undirectional blocking valve





Functioning: the valve in rest position allows the air flow from 2 to 1; air flows from 1 to 2 only when it receives the control 2 signal. Use: when mounted on the cylinder (opening 1 connected to the cylinder) the valve blocks the cylinder when pressure

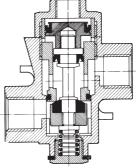
accidentally fails.

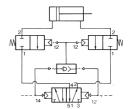
Oil proof seals Fluid: filtered air with or without lubrication

1

**Bidirectional blocking valve** 

Body: die-cast zamak

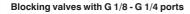


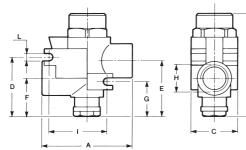


Functioning: the valve allows the air flow from 2 to 1 (or from 1 to 2) only when it receives the control signal. Use: when mounted on the cylinder openings it allows the 3 position operation (closed centres) although a 5/2valve controls the cylinder. This is reached by connecting the opening 2 to the cylinder, the opening 1 to the 5/2 valve and controlling the two valves at the same time through an OR. The OR inputs must be connected to the control impulses of the 5/2 valve.

Туре	Symbol	Function	Ports	Capacity NI/min	Ømm	Pressure bar	Mass kg	Part number
	-> 2 2 4 - 2 2 3 3 4 - 2 2 4 3 4 5 2 4 4 5 2 4 5	unidirectional	G 1/8	620	6,5	1,5 ÷ 10	0,110	AM-5500
			G 1/4	620	6,5		0,110	AM-5501
			G 1/4	2100	9,5		0,110	AM-5502
			G 3/8	2100	9,5		0,150	AM-5503
			G 1/2	3500	15		0,360	AM-5504
	-Þ-	bidirectional	G 1/8	620	6,5	1,5 ÷ 10	0,110	AM-5510
			G 1/4	620	6,5		0,110	AM-5511
			G 1/4	2100	9,5		0,110	AM-5512
			G 3/8	2100	9,5		0,150	AM-5513
			G 1/2	3500	15		0,360	AM-5514

## **Overall dimensions**

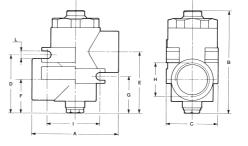




Α	В	С	D	Е	F	G	н	I	L
46	58	24	31	29	20	18,5	G 1/8 G 1/4	31	4,25
50	65	28	35	38	21	24,5	G 1/4 G 3/8	37	5,25
67	81	40	46	48	27	28,5	G 1/2	42	6,25

B





Accessories